

# TM 200

force of bottle caps including child-resistant closures and pump caps. Proven tester for repeatable measuring of opening and closing Universal or customized adapters for different style closures.



# Cap Torque Tester





Child-resistant closures

Open and close torque

Repeatable motorized movements

Calibration with traceable weights

Electronic data management

Suited for small bottles

and calibration reports

Calibration with traceable



# Universal.

The TM200 is specifically designed to precisely measure the opening and closing torque of bottle caps. Its universal holder accommodates anything from small bottles to large jugs. A highprecision load cell located in the main unit continuously measures the force throughout the testing process.



Molded cap adapter tailored to individual cap shape

# Cap adapters.

Molded cap adapters that are custom-made to the specific shape of a cap eliminate additional pressure typically caused by clamping or other cap fixtures. Alternatively, universal membrane cap adapters can be utilized for caps with a flat top - minimizing the necessary number of adapters.

### Repeatable.

A motorized drive unit eliminates inconsistencies that would otherwise occur with manual twisting of bottle caps. Caps can be automatically opened and closed with constant and repeatable velocity. For testing child-resistant caps, a defined downward force is exerted on the cap under test.

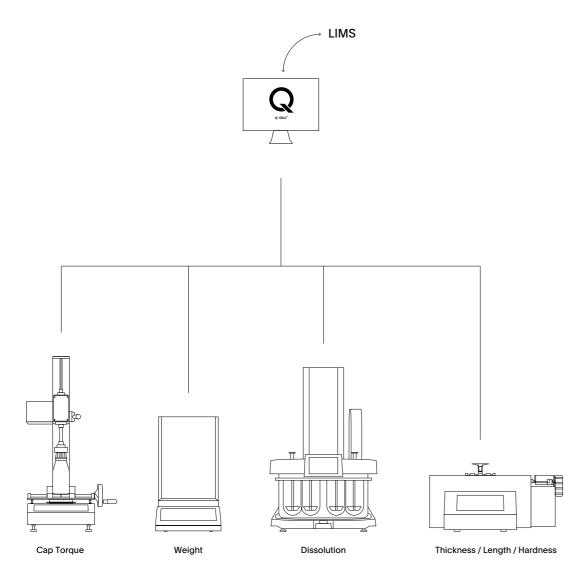


Universal membrane adapter for caps with a flat top

# Manage your test data.

The TM200 allows programming of up to 10 different products. For each test, up to 100 measurements can be protocolled and reported by connecting a printer. Alternatively, the TM200 can be connected with q-doc<sup>®</sup> software for electronic data collection and consolidated batch reporting from multiple instruments in different departments.





#### TM200 Technical Specifications

Test modes	Open	•
	Close	•
	Open & Close	•
Torque range		0-452 Ncm (0
Unit of measure		Ncm, Nm, kgc
Bottle dimensions	Diameter range	20–220 mm
	Max. bottle height*	330 mm
Motorized drive unit	MDU2	0
Cap adapter *	Molded cap adapter, for bottle caps (custom)	0
	Molded cap adapter, for pump caps (custom)	0
	Universal membrane cap adapter, Ø small	0
	Universal membrane cap adapter, Ø medium	0
	Universal membrane cap adapter, Ø large	0
User interface	Program capacity	10
Printer	Epson <sup>®</sup> 40col.	RS-232 serial
Data Management	q-doc* software, for data collection	0
Interfaces		2 × RS-232 sei
CE Conformity	The TM200 and MDU2 fully comply with all CE and EMC equipment generation electromagnetic compatibility.	

		TM200	MDU2 drive unit
Power supply		100 – 240 V / 50 – 60 Hz	100 – 240 V / 50 – 60 Hz
Weight	(without packaging)	11.5 kg (25.4 lbs)	20.5 kg (45.2 lbs)
Dimensions	Width	285 mm (11.2 inch)	260 mm (10.2 inch)
	Depth	295 mm (11.6 inch)	395 mm (15.6 inch)
	Height	190 mm (7.5 inch)	795 mm (31.3 inch)
•			

with motorized drive unit MDU2

included / required ○ optional

#### 452 Ncm (0 – 40 lbin)

n, Nm, kgcm, Ibin, Iboz

#### RS-232 serial

quipment guidelines relative to mechanical and electrical safety and

# SOTAX Worldwide.

### Europe

#### Switzerland (HQ Europe)

Aesch / Basel P Tech Support +41 61 487 5460 P Office +41 61 487 5454 info@sotax.com

Czech Republic Prague P Tech Support +41 61 487 5460 P Office +420 246 039 260 sotaxcz@sotax.com

#### France

Saint-Louis P Tech Support +41 61 487 5460 P Office +33 3 8970 0846 info@sotax.com

Germany Lörrach P Tech Support +41 61 487 5460 P Office +49 7621 16 5635 info@sotax.com

Great Britain Foston / Derbyshire P Tech Support +41 61 487 5460 P Office +44 20 8349 6947 sotaxgb@sotax.com

Italy Milan P Tech Support +41 61 487 5460 P Office +39 02 8363 2641 sotaxitalia@sotax.com

Ireland Longford P Office +353 43 334 7779 contact@labserv.ie

### Americas

USA (HQ Americas) Westborough, MA P Tech Support +1 508 544 4040 P Office +1 508 417 1112 sotaxusa@sotax.com

Canada

Westborough, MA P Tech Support +1 508 544 4040 P Office +1 508 417 1112 sotaxcanada@sotax.com

# Asia-Pacific

Thailand (HQ Asia-Pacific) Bangkok P Tech Support +91 99 202 11 211 P Office +66 26 42 68 62 sotaxasia@sotax.com

China

Shanghai P Tech Support +41 61 487 5460 P Office +8621-6135 6268, ext. 205 sotaxchina@sotax.com

India Mumbai P Tech Support +91 99 202 11 211 P Office +91 22 4295 0191 sotaxindia@sotax.com